

CONTENTS

Letter	from the Director	1
Track	ing Our Progress	
	Accomplishments	2
	Built Environment	3
	Economy	5
	Energy	6
	Food and Urban Agriculture	8
	Natural Resources	9
	Public Health & Safety	11
	Transportation & Land Use	12
	Waste & Recycling	14
Refer	rences	15



LETTER FROM THE DIRECTOR

Within this annual report outlining the progress made during the 2022 calendar year, our team highlights a number of accomplishments. I am proud to remind Indianapolis community members of the meaningful climate action that took place throughout 2022, but there are a few items that I am particularly pleased to see taking root in the Circle City.

In 2021, the Hogsett administration celebrated the first two pieces of climate policy passed as a result of the action items established in Thrive Indianapolis. In 2022, the programs and decisions prescribed in these pieces of legislation (the benchmarking and transparency ordinance and the transit-oriented development ordinance) began to take shape in real-time. Thriving Buildings was launched to help large building owners begin tracking their energy use as a first step to increasing efficiency. The City also broke ground on three transit-oriented housing projects, creating more than 600 new apartment units along public transit.

A 2022 achievement that did not find its way into this report was Indianapolis's selection by the **World Health Organization (WHO)** to be researched in a **Health and Climate Change Urban Profile**. Indy, along with only five other global cities, was selected in part because of its position as a Midwest bellwether. The profiles were presented at the **2022 United Nations Climate Change Conference (COP27)** with a toolkit for attendees to replicate the profiles in their own cities. Our office was pleased to work with the Marion County Public Health Department on this project, demonstrating how policies that protect our environment also have large, immediate health benefits at a local level.

The profile was a timely reminder for our team of the lessons to be learned from cities around the world battling the same climate crisis. You may be aware that Indianapolis has ten **Sister Cities**, spanning five continents, and while our climate hazards vary widely based on geography, we are nonetheless in the fight for environmental justice. Central Indiana is by no means immune to the disastrous effects of global warming simply by existing in the Midwest; we are already experiencing dangerously hotter summers and wetter winters. We will continue to think collaboratively, creatively, and globally to address our community's need for a thriving, livable region for generations to come.



TRACKING OUR PROGRESS

Based on the work of community stakeholders, city departments, and other partners, the below action item was achieved in 2022. Action items that have already been completed are also listed. As more are completed, they will be recorded at **thriveindianapolis.com**.



"Plant 30,000 additional native trees by 2025 to increase canopy, reduce runoff, and mitigate against the urban heat island, particularly in those neighborhoods in most need."

Since 2018, 31,595 trees have been planted in public spaces by the City of Indianapolis, Keep Indianapolis Beautiful, Citizen's Energy Group, AES Indiana, IUPUI, Cultural Trail Inc., Downtown Indy Inc., and hundreds of volunteers. This year also marks the 35th year of receiveing the Tree City USA designation.



















OUTPUT METRICS	BASELINE DATA	BASELINE YEAR	2022 DATA	2025 TARGET
# of green buildings (i.e. LEED certified or Energy Star Rated)*1	259*	2018	329	498
# of buildings disclosing energy use annually ²			83	1,000
# of publicly available EV charging stations ³	170	2018	204	300

^{*}Baseline increased by 10 buildings from the originally reported figure after optimizing the data collection process.

Thriving Buildings Launch

2022 was the inaugural year of Thriving Buildings. 83 total buildings participated, including 17 city-owned buildings, meaning 66 privately-owned buildings voluntarily participated in the program. These 83 buildings made up 26,990,700 square feet of space in Indianapolis and Marion County that tracked their energy and water use for the

2021 calendar year. The Office of Sustainability launched this program with a kickoff event at the Central Library in March 2022. Participating building owners can track their energy and water use and their utility spending to better understand cost impacts. Projections indicate Thriving Buildings has the potential to not only save building owners money, but lower greenhouse gas emissions and improve air quality.





Transit-Oriented Development: One Year Later

The City of Indianapolis approved and broke ground on three **transit-oriented housing** projects in two Indianapolis neighborhoods. These apartment developments are built around the IndyGo Red Line route, near the Monon Trail and Indianapolis Cultural Trail, or along future bus rapid transit lines (including IndyGo Purple Line), making them **accessible to public transit and multi-use trails**. The Indianapolis City-County Council approved \$23 million in tax increment financing for DMD's public-private partnerships at Bakery Living (1331 E. Washington



St.), Link (921 Virginia Avenue), and Guilford Midtown (6220 Guilford Ave), generating over \$172 million of transit-oriented development in Indianapolis neighborhoods. More than 600 units will be developed, consisting of studios, one-bedrooms, and two-bedroom apartments. In its redevelopment of City Market, the city is adding additional housing downtown with 410 units at the City Market East project.

Tracking Our Progress

	BASELINE DATA	BASELINE YEAR	2022 DATA	2025 TARGET
OUTPUT METRICS	(reported a	nnually)		
Lane miles swept^4	19,399.71	2019	51,086.41	
Tonnage removed from street sweeping ⁵	5,706.27	2019	12,153.72	
Square feet of rain garden ⁶	83,975	2016	166,838.0	

^data reported is cumulative since relaunch of city program



	ASELINE DATA	BASELINE YEAR	2022 DATA	2025 TARGET
OUTPUT METRICS (re	eported ar	nually)		
# of companies receiving a tax abatement incentive committing to pay a living wage*7	12	2018	13	
# of green jobs listed with Project Indy ⁸	222	2019	522	
# of Pathway to Employment participants who transitioned to a wrap-around service, such as full-time employment or secured housing.9	52	2019	22	

^{*}derived from Thrive Indianapolis metric "% of large corporations committing to paying a family sustaining wage to all employees"

Good Wages Initiative



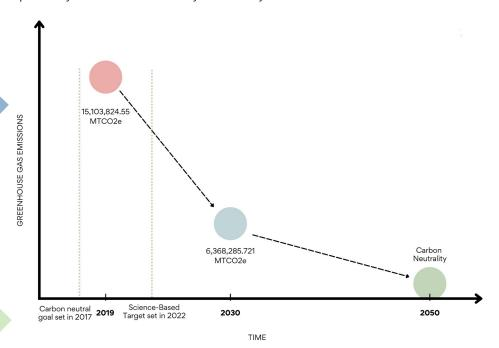
Publicly launched in April of 2022, the Good Wages Initiative is the first pillar of the Choice Employer Program at EmployIndy. The Good Wages Initiative (GWI) is a certification program for all Marion County employers that are paying a living wage of at least \$18/hour for all full-time positions, and who supply their full-time staff with healthcare benefits. There is also a "committed" track for employers who want to achieve certified status, but are yet to meet the wage or benefits requirement. Once certified, companies receive a wealth of benefits from the EmployIndy team, such

as marketing, networking, hiring support, and more. **More than 75 companies are certified**, which has translated into a huge increase in wages for the Marion County labor force. **More than \$5.1 million in new wages have been distributed to more than 1,000 employees**. EmployIndy's goal is for GWI to continue program growth, ensuring that workers at all levels are paid a fair and equitable wage. For more information please visit employindy.org/goodwages/.



Science-Based Target

In order to track needed progress toward city wide carbon neutrality by 2050, the City of Indianapolis set science-based targets, a techical term for the pathways to reducing our 2018 per capita citywide emissions by 62.8% by 2030. This is in addition to the **city's commitment to net-**



zero citywide emissions by 2050. These sciencebased targets come from research and data in climate science, making them a useful way to keep the city on track to reach its sustainability **goals** and help best understand how to tackle climate risks the city faces. By going carbon neutral, the city will reduce its climate impact and improve public health. These goals and targets align with the United Nations climate programs.

	BASELINE DATA	BASELINE YEAR	2022 DATA	2025 TARGET
OUTPUT METRICS	(reported an	ınually)		
Operation Night Light streetlight additions ¹⁰	175	2018	388*	
Actual reductions in energy consumption due to conversions from Operation Night Light ¹¹	805,240 kWh	2018	32,276,260 * kWh	

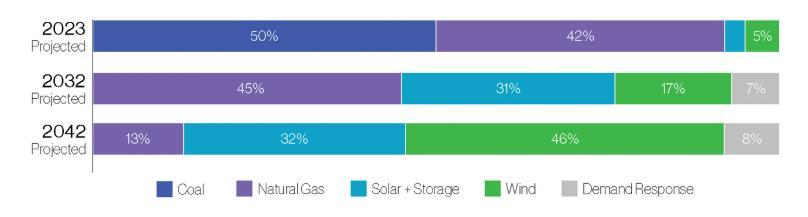
AES Indiana Integrated Resource Planning Engagement

AES Indiana submits an Integrated Resource Plan (IRP) to the Indiana Utility Regulatory Commission (IURC) every three years. The plan is created with stakeholder input to indicate a 20-year forecast of how AES Indiana plans to **provide reliable electricity** to its customers based on multiple scenarios and risk analyses. This process represents a critical opportunity for the City of Indianapolis to advocate AES Indiana to ensure Indianapolis and its residents have equitable **access to clean, affordable, and reliable energy**. In June 2022, the Office of Sustainability led this engagement process on behalf of the City, for the second cycle in a row, offering recommendations for the plan from increased renewable energy and expanded energy efficiency options.



PROJECTED CAPACITY RESOURCE MIX

The 2022 IRP charts a path to a smarter, greener energy future through balanced and responsible transitions to low-carbon sources of generation.





FOOD AND URBAN AGRICULTURE

Fresh Bucks Innovates and Expands Into Grocery Stores

Fresh Bucks is a Supplemental Nutrition Assistance Program (SNAP) matching nutrition incentive program, recognized nationally as Double Up Food Bucks, **that provides a dollar-**

for-dollar match on fruit and vegetable purchases at farmers markets, farm stands, and participating grocery stores in Marion County. In 2022, Fresh Bucks successfully transitioned from paper checks to electronic incentives delivered on a reloadable card. American Rescue Plan Act (ARPA) funding supported new technology at farmers markets and farm stands and upgraded Point of Sale software for all five Safeway grocery stores to successfully accomplish this. More than 1,000 households participated in Fresh Bucks in 2022. Households who use SNAP can stretch their SNAP dollars and access Fresh Bucks at more locations across Indianapolis for increased purchasing of fresh fruits and vegetables.



	BASELINE DATA	BASELINE YEAR	2022 DATA	2025 TARGET
OUTPUT METRICS	(reported ar	nually)		
Fresh Bucks used at local farmer's markets and grocers coalition stores ¹²	\$6,180 at 7 locations	2020	\$31,253 at 17 locations	
SNAP used at local farmers markets and grocers coalition stores ¹³	\$55,645 at 7 locations	2020	\$7,645,933 at 16 locations	
SNAP/WIC certified grocers coalition stores ¹⁴	2 locations	2019	18 locations	
# of active urban farms and community gardens ¹⁵	103	2019	171	

	BASELINE DATA	BASELINE YEAR	2022 DATA	2025 TARGET
OUTPUT METRICS	(reported a	nnually)		
# of youth participating in summer and after school recreational programs ¹⁶	210,322	2018	281,125	213,932
Trees planted toward 30,000 goal by 2025 to increase canopy, reduce runoff and mitigate against the urban heat island, particulatly in those neighborhoods in most need ^{17*}	0	2018	31,595	30,000

*b% of trees were non-native species

Tree City USA - 35 years




The City of Indianapolis has been recognized as a Tree City USA for **35 consecutive years**. The city celebrates its designation by the Arbor Day Foundation for its **commitment to effective urban forest management**. Indianapolis achieved this recognition by meeting the program's four requirements: forming a tree board or department, creating a tree-care ordinance, having an annual community forestry budget of at least \$2 per capita, and an Arbor Day observance and proclamation. In 2022, Mayor Joe Hogsett and the Indianapolis Urban Forestry team participated in the Indy Free Tree event on Monument Circle to commemorate Arbor Day, sponsored by AES Indiana.

Office of Land Stewardship

In 2022, The Office of Land Stewardship (OLS) directed the planting of oak and hickory trees to replace dead and dying ash trees impacted by the emerald ash borer. Of the 2,018 acres of natural area currently **managed ecologically**, two forested sites at Eagle Creek Park and Paul Ruster Park were targeted for the ash replacement protocol. When the ash trees died, the increased sunlight caused a surge in invasive plant species in the once densely shaded

openings. While the natural recruitment of trees will eventually fill in these gaps, the quality of woodland can suffer considerably before the canopy closes as invasive species proliferate in the openings. To properly steward these highquality flatwoods, OLS coordinated the plating of desirable oak species following the removal of the invasive species. The Spring Pond Nature Preserve at Eagle Creek and Paul Ruster forests received 263 bur oak, Shumard oak, swamp white oak, and shellbark hickory hardwood trees. The trees were purchased through a partnership with the US Fish and Wildlife Service. These woods are part of the Tipton Till Plain Flatwoods, a globally rare natural area. This management helps ensure their survival.



OUTPUT METRICS	BASELINE DATA (reported a	BASELINE YEAR nnually)	2022 DATA	2025 TARGET
# of buildings disclosing water use annually through Thriving Buildings program ¹⁸		2018	60	1,000
Total acreage in parks and along greenways managed ecologically ¹⁹	1,591	2016	2,018	

PUBLIC HEALTH & SAFETY

Tracking Our Progress

	BASELINE DATA	BASELINE YEAR	2022 DATA	2025 TARGET
OUTPUT METRICS	(reported an	inually)		
% of residents with health insurance ²⁰	85.2%	2016	90%*	100%

Complete Streets Policy

The City of Indianapolis adopted a complete streets policy in August 2012. The policy was updated in 2022 to include a Complete Streets Checklist and establish a Fatal Crash Review Commission. The ordinance defines a "complete street" as a street that allows safe access for all users, including pedestrians, bicyclists, motorists, and public transportation users of all ages and abilities. The policy ensures that public and private organizations design streets for all transportation modes when developing new land use or right-of-way projects.

The revised ordinance includes an expanded **emphasis on transparency and equity.** The policy applies not only to City-led projects and private developers, but also to projects undertaken by all parties operating within the right-of-way, including IndyGo, public utilities, and individuals. The



policy will be measured through varying performance metrics such as the percentage of projects that are within identified environmental justice areas or underserved neighborhoods, the percentage of projects within 1/2-mile of a school, and quantities of vulnerable road user elements applied to projects.



TRANSPORTATION & LAND USE

Tracking Our Progress

	BASELINE DATA	BASELINE YEAR	2022 DATA	2025 TARGET		
OUTPUT METRICS	OUTPUT METRICS (reported annually)					
Miles of bikes lanes ²¹	104	2017	117.3	200		
# of EVs registered in Indianapolis ²²	760	2017	2,666	3,040		

Circle City Forward



Circle City Forward is an initiative of the City of Indianapolis to route public funding to neighborhood improvements beyond the regular annual budgetary process, boosting communities as they rebound from the economic consequences of the pandemic. This historically unprecedented investment marks the fulfillment of a commitment made to the Indianapolis community for renewed infrastructure. Mayor Joe Hogsett launched the first phase in 2021 with the announcement of \$190 million in enhancements to City-County facilities. Phase two invests \$25 million in the reconstruction of residential streets

across Marion County, addressing 280 segments (90 lane miles) of streets. The third phase includes a \$25 million investment to create, plan, and improve more than 50 miles of **new trails, greenways,**& bike paths over the next three years. These funds were matched by an additional \$25 million investment from Lilly Endowment, Inc. and Central Indiana Community Foundation as part of the Connected Communities Initiative. This investment will enhance pedestrian and bicycle infrastructure in Marion County with a focus on improving access for historically underserved communities. This historic partnered investment is critical to evolving current trails into a key piece of Indy's multimodal transportation system. Additional phases have invested additional money towards residential streets and key thoroughfares, putting Circle City investments at well over \$300 million.



TRANSPORTATION & LAND USE

Indy EV Showcase

In October, the Office of Sustainability hosted the Highly EVolved Indianapolis Electric Vehicle (EV) Showcase, sponsored by AES Indiana. More than 500 attendees took the opportunity to **test-drive** multiple new-model EVs, demo a charger, and question experts about EVs and how to make the switch. Highly EVolved is an **electric vehicle** education and awareness campaign communicating the benefits and realities of electric vehicles in Central Indiana. For more information, regional charging infrastructure maps, local dealership EV inventory, and FAQs please visit behighlyevolved.com.





Вя	ASELINE DATA	BASELINE YEAR	2022 DATA	2025 TARGET
OUTPUT METRICS (r	eported an	nually)		
Miles of greenways and trails ²³	99	2018	119	
miles, bikes, and 29	8 miles 9 stations 51 bikes	2018	8 miles 50 stations 300 bikes	

	BASELINE DATA	BASELINE YEAR	2022 DATA	2025 TARGET
OUTPUT METRICS	(reported an	nually)		
Total tons of materials recycled ²⁵	16,336	2017	15,668	16,696
ITSC* projects completed ²⁶	0	2018	147	
Students impacted by ITSC*27	0	2018	87,272	

^{*}Indiana Thriving Schools Challenge

Thriving Schools Challenge Goes Statewide + School Garden Liaison Initiative

Earth Charter Indiana's Indiana Thriving Schools Challenge (ITSC) was awarded a USDA NIFA Food and Service Learning Program grant in 2022. While initial programming was limited to Marion County, this grant allows for **statewide expansion** but provides support to expand the School Garden Pillar and launch the School Garden Liaison Initiative. This initiative is a **training and internship program for Indiana youth ages 16-20** that will train participants in environmental justice, the fundamentals of climate science, circular economy, and



civic engagement. These trained liaisons then intern with local urban or smaller-scale rural farmers and assist educators seeking lesson plan facilitation while utilizing a nutrition and climate-based curriculum guide. For more information, visit indianathrivingschools.org.

¹U.S. EPA & U.S. DOE Energy Star Program. (2022). ENERGY STAR Certified Buildings and Plants (web database). Retrieved from https://www.energystar.gov/index.cfm?fuseaction=labeled_buildings.locator U.S. Green Buildings Council. (2018). LEED Project Search (web database). Retrieved from https://www.usgbc.org/projects?keys=Indianapolis ²City of Indianapolis, Office of Sustainability. (2022).

- ³U.S. Department of Energy. (2022). Alternative Fuel Data Center Station Locator Tool. Retrieved from https://afdc.energy.gov/stations/#/find/nearest
- ⁴City of Indianapolis, Department of Public Works. (2022). Email Coorespondence with Jerry Scarbrough on January 25, 2023.
- ⁵City of Indianapolis, Department of Public Works. (2022). Email Coorespondence with Jerry Scarbrough on January 25, 2023.
- ⁶City of Indianapolis, Office of Land Stewardship. (2022); Indianapolis Cultural Trail, Inc. (2022).
- ⁷City of Indianapolis, Department of Metropolitan Development (2022). Personal Communication with Ryan Hunt.
- ⁸EmployIndy, Project Indy. (2022). Email Coorespondence with Erika Cheney and Vanessa Harris on April 13, 2023.
- City of Indianapolis, Department of Public Works (2022); City of Indianapolis, Office of Public Health & Safety. (2022)
- ¹⁰AES Indiana (formerly Indianapolis Power & Light). (2022). Email Correspondence with Theresa Mendoza (DPW) on February 6, 2023.
- ¹¹AES Indiana (formerly Indianapolis Power & Light). (2022). Email Correspondence with Theresa Mendoza (DPW) on April 11, 2022.
- ¹²City of Indianapolis, Office of Public Health and Safety, Community Nutrition and Food Policy Division (2022). Email Correspondence with Milele Kennedy and Katherine Bowles in March 31, 2023.
- ¹³Marion County Public Health Department, Fresh Incentives Dashboard, retrieved April 3, 2023.
- ¹⁴City of Indianapolis, Office of Public Health and Safety, Community Nutrition and Food Policy Division (2022). Email Correspondence with Milele Kennedy and Katherine Bowles in March 31, 2023.
- ¹⁵City of Indianapolis, Office of Public Health and Safety, Community Nutrition and Food Policy Division (2022). Email Correspondence with Milele Kennedy and Katherine Bowles in March 31, 2023.
- ¹⁶Indy Parks. (2022) Email Correspondence with Joenne Pope on Feb. 18, 2023.
- ¹⁷City of Indianapolis, Department of Public Works (2022). Tree City USA, 2023.
- ¹⁸City of Indianapolis, Office of Sustainability. (2022).
- ¹⁹City of Indianapolis, Office of Land Stewardship (2022). Email Correspondence with Don Miller on Feb. 23, 2023.
- ²⁰2018 Community Health Assessment Survey Report, Marion County, Indiana. Marion County Public Health Department, Epidemiology Department DR3813; Indianapolis, IN. 2019.
- ²¹City of Indianapolis, Department of Public Works. (2022). Email Correspondence with Gretchen Zortman on Mar. 8, 2023.
- ²²AES Indiana (formerly Indianapolis Power & Light). (2022). Email Correspondence with Zac Elliot on Mar. 22, 2023.
- ²³City of Indianapolis, Department of Public Works. (2022). Email Correspondence with Gretchen Zortman on Mar. 8, 2023.
- ²⁴Indianapolis Cultural Trail, Inc. (2022). Email Correspondence with Kären Haley on. Jan. 11, 2023.
- ²⁵City of Indianapolis, Department of Public Works. (2022). Email Correspondence with Shawn Brock on Mar. 10, 2023.
- ²⁶Earth Charter Indiana. (2022). Retrieved from https://indianathrivingschools.org/
- ²⁷Earth Charter Indiana. (2022). Retrieved from https://indianathrivingschools.org/